#### - INSTRUCTION SHEET —

# Transformer for Low-Frequency Conducted Susceptibility Testing Features • Frequency response – 10 Hz to 250 kHz • Turns ratio – 2:1 step down

- Audio power 200W
- Meets the LF Conducted Susceptibility test requirements of DO 160 Section 18

**AETECHRON** 

- Circuit breaker protected from over-current on secondary
- Durable steel and high-density polyethylene case for impact resistance

A thermal breaker protects the unit against over-current conditions on the primary. A 35A<sub>RMS</sub> breaker protects the unit against over-current conditions on the secondary. A rugged, impact-resistant case and robust design protects the transformer from accidental damage.

The T2000 transformer is for use by experienced staff.

#### Unit Setup Safety First

Throughout these instructions, special emphasis is placed on good safety practices. The LIGHTNING FLASH and EXCLAIMATION POINT graphics are used to highlight certain topics that require extra precaution.

#### Watch for These Symbols:



The lightning flash with the arrowhead symbol within an equilateral triangle is intended to alert

#### Application

The AE Techron T2000 Audio-Bandwidth Transformer was designed to meet or exceed the LF conducted susceptibility test requirements of DO 160 Section 18. The T2000 is used to apply the required test signals to the lines under test for ripple voltage tests and continuous or transient conducted immunity tests.

It may also be used as a 2-to-1 stepdown transformer. The secondary can support up to 40  $\ensuremath{\mathsf{A}_{\mathsf{P}}}.$ 

#### Description

The T2000 transformer supports up to 200W and is able to pass up to  $40A_P$  on the secondary. The turns ratio provides a two-to-one step down.

The T2000 provides convenient input connectors via binding posts. Standard 0.75-inch spacing of binding posts allows use of standard plugs. Output is via feedthrough terminal block connectors (76A); accepts up to AWG 6 wire.

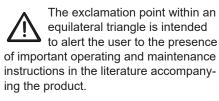
#### T2000 Transformer Instructions

97-8002537 - 3-25-2024

ns page 1

AETECHRON

Information subject to change. www.aetechron.com the user to the presence of "dangerous voltage" inside the product that may constitute a risk of electric shock.



#### **Important Safety Instructions**

 Read and keep these instructions. Follow all instructions and heed all warnings.



Do not use this apparatus near water. To reduce the risk of fire or electric shock, do not expose this apparatus to rain or moisture. Do not expose this equipment to dripping or splashing and ensure that no objects filled with liquids, such as vases, are placed on the equipment.



Disconnect this product from all sources of electrical power before cleaning. Use a damp cloth for cleaning. Clean the outside of the product only.

- 4. Care should be taken so that objects do not fall into the product.
- Do not block any ventilation openings. Install in accordance with the manufacturer's instructions.
- Do not install near any heat sources such as radiators, heat registers, stoves, or other apparatus (including amplifiers) that produce heat.
- 7. Only use attachments/accessories specified by the manufacturer.



Refer all servicing to qualified service personnel. Servicing is required when the apparatus has been damaged in any way, such as liquid has been spilled or objects have fallen into the apparatus, the apparatus has been exposed to rain or moisture, does not operate normally, or has been dropped.

- Do not remove product covers. No user serviceable parts inside. Refer servicing to qualified service personnel.
- Always use the appropriate wire size and insulator for maximum voltage and current expected.
- Operating conditions: 10°C to 40°C; Humidity: 70% or less, non-condensing.

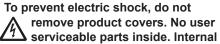
#### Unpacking

Carefully unpack and inspect the unit. Please note any damage for future reference and notify the shipping company immediately if damage is found. Also, please save the shipping carton and materials as evidence of damage and/or for returning the unit for repair.

#### Connecting the T2000 Transformer (see Figure 1)

- Before connecting the T2000, make sure all equipment you are connecting is disconnected from AC power.
- Connect from a power amplifier, another power source, or a simulated load to your equipment under test.
- Connect from a power amplifier to the T2000 4-way binding post input connectors. Connection can be made with cables terminated with spade lugs, pin connectors or bare wire.
- Create output cables using up to AWG 6 wire. Connect from the T2000 output connectors as shown in Figure 1.

#### **Equipment Maintenance**



T2000 Transformer Instructions

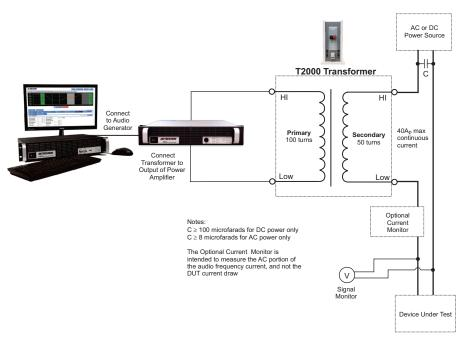


Figure 1 – DO 160 Section 18 Test Setup (for AC and DC power lines, differential mode)

# fuses should only be replaced by a service technician. Refer all servicing to qualified service personnel.

Disconnect this product before cleaning. Use a damp cloth for cleaning. Clean the outside of the product only.

#### **Factory Service**

If the unit fails to perform, it may need to be returned for Factory Service. All units under warranty will be serviced free of charge (customer is responsible for oneway shipping charges as well as any custom fees, duties, and/or taxes). Please review the Warranty included with this Instruction Sheet for more information.

All service units must be given Return Authorization by AE Techron, Inc. before being returned. Return Authorizations can be requested on our website or by contacting our Customer Service Department.

Please take extra care when packaging your unit for repair. It should be returned in its original packaging or a suitable alternative. Replacement packaging materials can be purchased for a nominal fee.

Please send all service units to the following address and be sure to include your Return Authorization Number on the box.

AE Techron, Inc. Attn: Service Department / RMA# 2507 Warren Street Elkhart, IN 46516

**T2000 Transformer Instructions** 

page 3

AETECHRON

Information subject to change. www.aetechron.com

97-8002537 - 3-25-2024

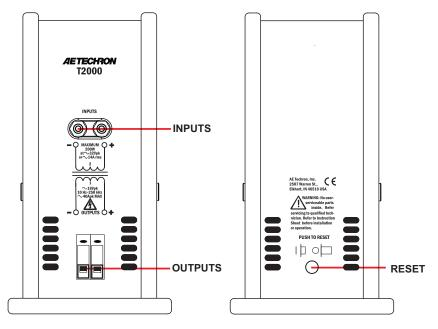


Figure 2 – T2000 Controls and Connectors

#### Specifications

#### **Performance Specifications**

Transformer DC Resistance, Primary: 0.076 ohms Secondary: 0.021 ohms

Frequency Response: 10 Hz to 250 kHz

Audio Power: 200W

**Dielectric Test:** 1500 VDC primary to secondary

Secondary Saturation: 40A<sub>P</sub> AC or DC maximum

Turns Ratio: Two-to-one step down

Secondary Inductance: Approximately 0.6 mH (unloaded)

#### Protection:

Input power-protected via thermal breaker; secondary winding protected via 35A<sub>RMS</sub> breaker

## Controls and Connectors (see Figure 2)

Input Terminals: 4-way binding posts

#### **Output Terminals:**

Feed-through terminal block (76A); accepts up to AWG 6 wire

#### Circuit Breaker:

Secondary winding limited to 35A<sub>RMS</sub> via circuit breaker; push to reset

#### **Physical Characteristics**

#### Case:

Steel interior shell with a durable external shell made from high-density polyethylene for impact resistance.

T2000 Transformer Instructions

page 4 **AETECHRON**  Information subject to change. www.aetechron.com

97-8002537 - 3-25-2024

#### **Operating Conditions**,

**Temperature:** 10°C to 40°C (50°F to 104°F)

Humidity: 70% or less, non-condensing

**Recommended Ambient Temperature:** 25°C (77°F)

Cooling: Natural air convection

Weight: 17 lbs. (7.7 kg)

#### Dimensions (WxDxH):

5.25 in. x 10.375 in. x 9.75 in. (13.3 cm x 26.4 cm x 24.8 cm)

#### **Additional Product Information**

This manual does not include all of the details of design, production, or variations of the equipment. Nor does it cover every possible situation which may arise during installation, operation or maintenance.

Additional information may be included with your unit via digital media and is also available at the AE Techron website at www.aetechron.com.

#### **Information Accuracy**

The information provided in this manual was deemed accurate as of the publication date. However, updates to this information may have occurred. To obtain the latest information for your unit, please visit the AE Techron website at www. aetechron.com.

#### **Trademark Notice**

AE Techron is a registered trademark of AE Techron, Inc. Other trademarks are the property of their respective owners.

### **Three-Year, No-Fault Warranty**

#### SUMMARY OF WARRANTY

**AE TECHRON INC.**, of Elkhart, Indiana (Warrantor) warrants to you, the ORIGI-NAL COMMERCIAL PURCHASER and ANY SUBSEQUENT OWNER of each NEW **AE TECHRON INC.** product, for a period of three (3) years from the date of purchase, by the original purchaser (warranty period) that the product is free of defects in materials and workmanship and will meet or exceed all advertised specifications for such a product. We further warrant the new AE Techron product regardless of the reason for failure, except as excluded in the Warranty.

#### ITEMS EXCLUDED FROM WARRANTY

This AE Techron Warranty is in effect only for failure of a new AE Techron product which occurred within the Warranty Period. It does not cover any product which has been damaged because of any intentional misuse, or loss which is covered under any of your insurance contracts. This warranty does not extend to any product on which the serial number has been defaced, altered, or removed. It does not cover damage to loads or any other products or accessories resulting from **AE TECHRON INC.** product failure. It does not cover defects or damage caused by the use of unauthorized modifications, accessories, parts, or service.

#### WHAT WE WILL DO

We will remedy any defect, regardless of the reason for failure (except as excluded), by repair or replacement, at our sole discretion. Warranty work can only be performed at our authorized service centers or at our factory.

Expenses in remedying the defect will be borne by **AE TECHRON INC.**, including one-way surface freight shipping costs within the United States. (Purchaser must bear the expense of shipping the product between any foreign country and the port of entry in the United States and all taxes, duties, and other customs fees for such foreign shipments.

#### HOW TO OBTAIN WARRANTY SERVICE

When you notify us of your need for warranty service, we will give you an authorization to return the product for service. All components must be shipped in a factory pack or equivalent which, if needed, may be obtained from us for a nominal charge. We will take corrective actions within a reasonable time of the date of receipt of the defective product. If the repairs made by us are not satisfactory, notify us immediately.

**T2000 Transformer Instructions** 97-8002537 - 3-25-2024

page 6 **AETECHRON**  Information subject to change. www.aetechron.com

#### DISCLAIMER OF CONSEQUENTIAL AND INCIDENTAL DAMAGES

You are not entitled to recover from us any consequential or incidental damages resulting from any defect in our product. This includes any damage to another product or products resulting from such a defect.

#### WARRANTY ALTERATIONS

No person has the authority to enlarge, amend, or modify this warranty. The warranty is not extended by the length of time for which you are deprived of the use of this product. Repairs and replacement parts provided under the terms of this warranty shall carry only the unexpired portion of this warranty.

#### **DESIGN CHANGES**

We reserve the right to change the design of any product from time to time without notice and with no obligation to make corresponding changes in products previously manufactured.

#### LEGAL REMEDIES OF PURCHASER

There is no warranty that extends beyond the terms hereof. This written warranty is given in lieu of any oral or implied warranties not contained herein. We disclaim all implied warranties, including, without limitation, any warranties of merchantability or fitness for a particular purpose. No action to enforce this Warranty shall be commenced later than ninety (90) days after expiration of the warranty period. This statement of warranty supersedes any others contained in this manual for AE Techron products.

#### AE Techron, Inc.

Customer Service Department 2507 Warren Street Elkhart, IN 46516 U.S.A. 574.295.9495 www.aetechron.com

page 7

AETECHRON

Information subject to change. www.aetechron.com