



COLUMN ADDRESS OF TAXABLE PARTY.		
(493)	while will make many and	

8700 Series Ultra-Wide-Bandwidth, High-Power Switch-Mode Amplifiers

AE Techron's 8700 Series amplifiers are 400Vp, low-noise, DC-to-250 kHz switch-mode amplifiers. The 8700 series provides a unique combination of switch-mode and linear amplifiers. Switch-mode efficiency is combined with a low noise floor and THD, while also benefitting from high slew rates and wide bandwidth. The 8700 series is also able to safely drive both reactive and resistive loads of varying impedances with no loss in rated output power.

8700 series amplifiers pack a lot of power into a small package. They are able to produce surge power ratings at up to 2.5X continuous and process apparent power at levels up to 4X the continuous power ratings. This makes an 8700 series amplifier an ideal choice for many difficult-to-drive reactive loads.

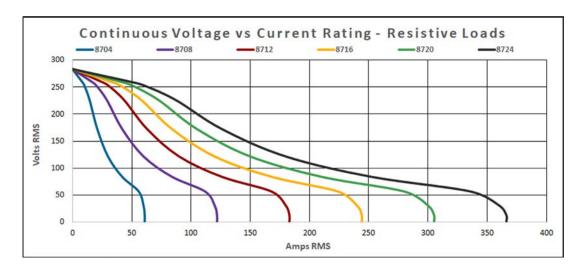
This combination of features makes the 8700 series an ideal solution for a wide range of high-current,

Bandwidth	DC to 250 kHz
Slew rate	Up to 300V/µs
Voltage	0 to 250 V _{RMS} 0 to 350 VDC
Current	Up to 60 to 360 A _{RMS} *
Distortion	<0.8%
Power	4 kW to 24 kW*
Power levels up reactive loads	o to 4X rated power when driving

Drives loads PF 0 to 1

*Models available with output power from 4 kW to 24 kW (capable of up to 96 kVA).

low-voltage applications that require both DC power and quick surges or drop-outs, like those found in conducted immunity testing of DC-powered systems in the automotive and aviation markets.



8700 Series Datasheet

Information subject to change.

Specifications

8704

Maximum Continuous Output Current: $60A_{RMS}$ Surge Rating: 2X power at up to $400 V_P$ or 150AApparent Power Rating: Up to 4X continuous power rating at up to $400 V_P$ or 150ASupply Voltage: Single-phase, $208V \pm 10\%$, 30A, 50/60 Hz; $230V/240V \pm 10\%$, 30A version available Dimensions (HxWxD): $5.25 \times 19.0 \times 25.26$ in. ($13.34 \times 48.26 \times 64.16$ cm) Weight: Approximately 84 lbs. (38.1 kg)

8708

Maximum Continuous Output Current: $120A_{RMS}$ Surge Rating: 2X power at up to $400 V_P$ or 300AApparent Power Rating: Up to 4X continuous power rating at up to $400 V_P$ or 300ASupply Voltage: Three-phase $208V \pm 10\%$, 30A, 50/60 Hz; $400V \pm 10\%$, 30A version available. Dimensions (HxWxD): $35.05 \times 22.56 \times 31.56$ in. (89.03 x 57.3×80.16 cm) Weight: Approximately 290 lbs. (131.5 kg)

8712

Maximum Continuous Output Current: $180A_{RMS}$ Surge Rating: 2X power at up to 400 V_P or 450A Apparent Power Rating: Up to 4X continuous power rating at up to 400 V_P or 450A Supply Voltage: Three-phase 208V ±10%, 30A, 50/60 Hz; 400V ±10%, 30A version available. Dimensions (HxWxD): $35.05 \times 22.56 \times 31.56$ in. (89.03 x 57.3 x 80.16 cm) Weight: Approximately 370 lbs. (167.8 kg)

8716

Maximum Continuous Output Current: $240A_{RMS}$ Surge Rating: 2X power at up to $400 V_P$ or 600AApparent Power Rating: Up to 4X continuous power rating at up to $600 V_P$ or 300ASupply Voltage: Three-phase $208V \pm 10\%$, 60A, 50/60 Hz; $400V \pm 10\%$, 60A version available. Dimensions (HxWxD): $42.05 \times 22.56 \times 31.56$ inches ($106.81 \times 57.3 \times 80.16$ cm) Weight: Approximately 460 lbs. (208.7 kg)

8720

Maximum Continuous Output Current: $300A_{RMS}$ Surge Rating: 2X power at up to $400 V_P$ or 750A Apparent Power Rating: Up to 4X continuous power rating at up to $400 V_P$ or 750A Supply Voltage: Three-phase $208V \pm 10\%$, 60A, 50/60 Hz; $400V \pm 10\%$, 60A version available. Dimensions (HxWxD): $45.80 \times 22.56 \times 31.56$ inches (116.33 $\times 57.3 \times 80.16$ cm) Weight: Approximately 540 lbs. (244.9 kg)

8724

Maximum Continuous Output Current: $360A_{RMS}$ Surge Rating: 2X power at up to $400 V_P$ or 900AApparent Power Rating: Up to 4X continuous power rating at up to $400 V_P$ or 900ASupply Voltage: Three-phase $208V \pm 10\%$, 60A, 50/60 Hz; $400V \pm 10\%$, 60A version available. Dimensions (HxWxD): $51.05 \times 22.56 \times 31.56$ inches ($129.67 \times 57.3 \times 80.16$ cm) Weight: Approximately 620 lbs. (281.2 kg)

Note: 8708, 8712, 8716, 8720 and 8724 model dimensions and weights are subject to change.

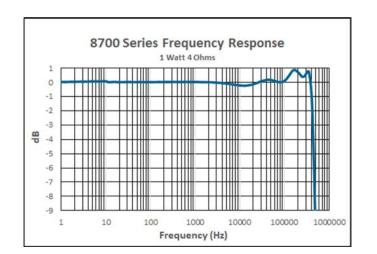
	Continuous Output Current						
	8704	8708	8712	8716	8720	8724	
13.5 VDC	55A	110A	165A	220A	275A	330A	
24 VDC	55A	110A	165A	220A	275A	330A	
48 VDC	55A	110A	165A	220A	275A	330A	
60 VAC	60A	120A	180A	240A	300A	360A	
120 VAC	32A	64A	96A	128A	160A	180A	
230 VAC	10A	20A	30A	40A	50A	60A	

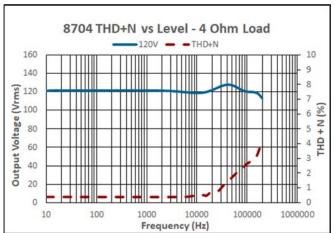
Performance data is for a purely resistive load; performance will be improved into loads that are partially or completely reactive.

Common Data (all 8700 series models)

Operating Modes: AC, DC and AC + DC Frequency, AC Mode Output (-3 dB): DC - 250 kHz Max Voltage Ranges (no load), AC: 0 - 260 V_{RMS} $AC + DC: 0 - \pm 400 V_P$ Load Regulation (full scale): <0.025%, DC to 100 Hz; <0.05%, 100 Hz to 10 kHz **Line Regulation (full scale):** <0.1% for 10% line change External Sense: Voltage-drop compensation sense line Harmonic Distortion (80 kHz, low-passed): Less than 0.3% from 10 Hz to 30 kHz; 0.5% up to 50 kHz Harmonic Distortion (30 kHz, low-passed): Less than 0.1% from 10 Hz to 50 kHz DC Offset: <10 mV **Distortion:** <1.0% Voltage Slew Rate: Load dependent; up to 300V per us, typically 8 µs for 10% to 90% of full-scale change, depending on load and power Efficiency: 85%, typical **Power Factor:** .72, typical

Source Impedance: 2.7 m Ω + 1.25 µH **Cooling:** Internal forced-air fans Protection: Over/under voltage, over current, over temperature Input, Signal In: BNC connector (unbalanced); terminal strip (balanced) Output: 3/8-inch high-current post connectors **Operating Environment**, Temperature: 5 °C to 50 °C (41 °F to 122 °F); Maximum output power de-rated above 30 °C (86 °F) Humidity: Maximum relative humidity 80% for temperatures up to 31 °C decreasing linearly to 50% relative humidity at 40 °C Altitude: 3000 m Maximum Environment: Indoor Use Only, Pollution degree 2 Equipment Class: Group 1 Class A Transient Overvoltage: Overvoltage Category II





This product bears

the CE mark